

Surveillance Camera Housings & Accessories Linecard



Introduction

Housings for security cameras provide protection to these valuable assets. Security camera housings are not limited to outdoor installations. Indoor housings for cameras installed within the buildings, warehouses, or even retail businesses are common.

Housings protect the cameras from environmental elements like dust, water, humidity and even damages from vandalism.

To select the right housing, it is fundamental to ensure the type of housings and the mounts is the correct fit for the purpose of application and also allowing flexibility before consideration of additional features.

Camera housings for all sizes of both Sony IP and Analog security cameras are available to support different needs of our customers and some are equipped with features such as heaters and/or blowers to manage tough environment conditions for outdoor applications.

Using this line card, you will be able to select the right housing for your Sony security camera. For more information, visit us at pro.sonyasia.com/security.

Contents Page

VA Series Housing	1 - 4
VA Series Accessories	5-7
TA Series Housing	8 & 12
TA Series Accessories	9-12
SO Series Accessories	13 - 14
Camera, Housing and Bracket table	15 - 16
Housing and accessory table	17

Model	Description	Rating	Operating temperature	Operating voltage	Applicable Models	Colour
UNI-ONL7C2 UNI-ONL7T2 UNI-ONL7C2W UNI-ONL7T2W	Outdoor Dome Camera Housing	IP66	-29 to +50°C	24VAC	SNC-WR630/WR600 SNC-EP/ER series	Dupont SKY white PFW-510-S9

Features and Benefits

Easy camera installation

Designed for the SNC-EP/ER Series cameras

Constructed of Durable engineered plastic top, 94VO, with UV protected lower dome

Cast aluminium pendant mount is standard

Optically clear. 118" (3mm) thick aspheric polycarbonate dome

Model	Description	Rating	Operating temperature	Operating voltage	Applicable Models	Colour
UNHNL7C2 UNHNL7T2	Indoor dome camera housing	N/A	0 to 50°C	-	SNC-ER/EP series	Dupont SKY white PFW-510-S9

UNI-ORL7C2

UNI-ONL7C2

UNI-ONL7C2W

AN1), clear lower bubble.

UNI-INL7C2

UNI-INL7T2

blower.

Outdoo

Outdoor

Indoor

Indoor

Outdoor, pendant mount, clear dome

housing with 24 VAC input and heater/

Outdoor, pendant mount, clear dome

housing with 24 VAC input and heater/

blower. Include wireless antenna cable

(must be used with SNCA-CFW & SNCA-

Outdoor, pendant mount, clear dome housing with 24 VAC input and heater/blower. (Vandal resistant)

Similar to UNI-INL7C2 except with a tinted lower dome

Outdoor Vandal

UNI-ORL7C2W

Outdoor, pendant mount, clear dome housing with 24 VAC input and heater/blower. Include wireless antenna cable (must be used with SNCA-CFW & SNCA-AN1) (Vandal resistant)



UNI-IRI 7C2

Indoor, pendant mount, clear dome housing without any electrical power or wiring. (Vandal resistant)

Indoor, pendant mount, clear dome housing without any electrical power or wiring



UNI-IRL7T2

Similar to UNI-IRL7C2 except with a tinted lower dome (Vandal resistant)



UINI-C								
Similar to UNI-ORL7C2 except with c tinted lower dome (Vandal resistan								
Outdoor	Vandal Resistant							

UNI-ONL7T2

tinted dome cover.

UNI-ONL7T2W

Outdoor, pendant mount, clear

dome housing with 24 VAC input

and heater/blower. Include wireless

antenna cable (must be used with

SNCA-CFW & SNCA-AN1), tinted lower

Outdoor

bubble.

Outdoo

Similar to UNI-ONL7C2 except with a

UNI-ORL7T2W

Similar to UNI-ORL7C2W except with a tinted lower dome (Vandal resistant) Vandal Outdoo



- Easy camera installation in an IP66 outdoor dome
- Offers IK-10 level protection for the SNC-EP/ER series cameras and WR series cameras.

Outdoor dome, UV protected

- Strong cast aluminium top and trim ring for IK10 rated protection
- Optically clear 118" (3mm) thick aspheric polycarbonate dome
- Thermostatically controlled 24VAC heater
- 24 Hour fan operation for effective heating and condensation protection
- Separate power input for H&B and camera power
- Pendant mount, 1½" NPT quick connect coupling

Model	Description	Rating	Operating temperature	Operating voltage	Applicable Models	Colour
UNI-ORL7C2 UNI-ORL7T2 UNI-ORL7C2W UNI-ORL7T2W	Heavy duty, outdoor dome housing	IP66 IK10	-29 to +50°C	24VAC	SNC-WR630/WR600 SNC-EP/ER series	Dupont SKY white PFW-510-S9
UNHRL7C2 UNHRL7T2	Indoor dome housing	IK10	-29 to +50°C	N/A	SNC-EP/ER series	Dupont SKY white PFW-510-S9

- · Easy camera installation in an IP66 rated dome
- Designed to support the SNC-EP/ER series cameras and SNC-WR series cameras in outdoor installations
- · Constructed of durable engineered plastic top, 94VO, with UV protected lower dome
- Cast aluminium pendant mount is standard
- Optically clear. 118" (3mm) thick aspheric polycarbonate dome
- · 24 Hour fan operation for effective heating and condensation protection

Thermostatically controlled 24VAC heater

Separate power input for H&B and camera power

UNI-OPL7C2

Outdoor, pressurized clear dome housing with 24VAC input and heater/blower



UNI-OPL7T2



Similar to UNI-OPL7T2, except with a tinted lower dome





1.15

Features and Benefits

- Easy camera installation in an IP67 rated dome
- Designed to support the SNC-EP/ER Series cameras and WR Series cameras in outdoor installations
- Constructed of durable engineered plastic top, 94VO, with UV protected lower dome
- Cast aluminium pendant mount is standard .
- Includes both Schrader and pressure relief valves .
- Pressurized to 7psi, able to maintain pressure for 2-3 years .
- Optically clear. 118" (3mm) thick aspheric polycarbonate dome
- 24 Hour fan operation for effective heating and condensation protection
- Thermostatically controlled 24VAC heater
- Separate power input for H&B and camera power

Model	Description	Rating	Operating temperature	Operating voltage	Applicable Models	Colour
UNI-OPL7C2 UNI-OPL7T2	Outdoor dome camera housing	IP67	-29 to +50°C	24VAC	SNC-WR630/WR600 SNC-EP/ER Series	Dupont SKY white PFW-510-S9

UNI-OSL7C2

Outdoor vandal resistant surface mount housing, clear dome, 24vac input, with H&B.

Outdoor Vandal

UNI-OSL7T2

Similar to UNI-OSL7C2 except with a tinted lower dome



Features and Benefits

- 7-inch vandal resistant rugged dome for easy installation and servicing from below ceiling.
- · Designed for Sony's EP/ER and WR series cameras.
- The camera can be mounted on either side of the fixed camera bracket.
- · Includes a decorative trim ring with quick-release pressure springs.
- Plenum rated metal top.
 - The product is available with a clear or tinted lower dome.

Model	Description	Rating	Operating temperature	Operating voltage	Applicable Models	Colour
UNI-OSL7C2 UNI-OSL7T2	Outdoor Vandal Resistant surface mount camera housing	IP66 IK10	-29 °C to +50 °C	24 VAC	SNC-WR630/WR600 SNC-ER/EP Series	Dupont SKY white PFW-510-S9

SNC-UNIHB/1

13" Indoor/Outdoor aluminum housing with clear window and hinged opening, 24VAC heater and blower



SNC-UNI

13"Indoor aluminum housing with clear window and hinged opening

Indoor

SONY	
3 0	_

Features and Benefits

· Side hinges for ease of access when focusing and adjusting the camera

Accepts the fixed type SSC analog cameras

Built-in thermostatically controlled 24VAC heater/blower (SNC-UNIHB/1)

	Model	Description	Rating	Operating temperature	Operating voltage	Applicable Models	Colour
1	SNC-UNIHB/1	Fixed housing, c/w sunshield, heater, wall bracket	IP54	-29 to 48°C	24VAC, 50Hz	SNC-VB635, SNC-VB600, SNC-VB630, SNC-EB600B, SNC-EB630B, SNC-EB600, SNC-EB630, SSC Analog Box Cameras	Dupont SKY white PFW-510-S9
	SNC-UNI	Fixed housing, c/w sunshield, wall bracket Without H&B	N/A	NA	NA	SNC-VB635, SNC-VB600, SNC-VB630, SNC-EB600B, SNC-EB630B, SNC-EB600, SNC-EB630, SSC Analog Box Cameras	Dupont SKY white PFW-510-S9



UNI-IRBC3

Indoor Vandal-Resistant Fixed Camera Housing





Features and Benefits

- · Meets NEMA type 4X standards.
- . IP66 rated for superior moisture and dirt ingress protection.
- Accommodates wide-angle lenses up to 135°. •
- Standard with hinged pass-thru wall / pole mount for easy installation. Hinged wall mount allows for easy installation. •
- .
- IK10 impact rated.

Model	Description	Rating	Operating temperature	Operating voltage	Applicable Models	Colour
UNI-IRBC3	Indoor Vandal-Resistant Fixed Camera Housing	IP66 NEMA 4X IK10	NA (Reference Camera Specifications)	NA	SNC-VB600, SNC-VB630, SNC-EB600B, SNC-EB630B, SNC-EB600, SNC-EB630,SSC Analog Box Cameras	Dupont SKY white PFW-510-S9

UNI-ORBC2

Outdoor Vandal-Resistant Fixed Camera housing with feed-thru wall/pole mount, 24vac or 12vdc input, heater & blower and Sony sunshield



Features and Benefits

- Meets NEMA type 4X standards.
- IP66 rated for superior moisture and dirt ingress protection. Power input of 24 VAC or 12 VDC with 24 VAC or 12 VDC output to the camera . • .
- Accommodates wide-angle lenses up to 135°. • •
- Standard with hinged pass-thru wall / pole mount for easy installation. IK10 impact rated. .
- Adjustable Sunshield.

Model	Description	Rating	Operating temperature	Operating voltage	Applicable Models	Colour
UNI-ORBC2	Outdoor Vandal- Resistant Fixed Camera Housing	IP66 NEMA 4X IK10	-40 °C to +50 °C	12 VDC / 24 VAC	SNC-VB600, SNC-VB630, SNC-EB600B, SNC-EB630B, SNC-EB600, SNC-EB630, SNC-EB630, SSC Analog Box Cameras	Dupont SKY white PFW-510-S9

UNI-OPBC2

Pressurized tubular Vandal-Resistant Fixed Camera housing, with feed-thru wall/pole mount, 24vac or 12vdc input, heater & blower and sunshield



Features and Benefits

- Powder coated aluminum and 316 stainless steel hardware. Pressurized IP67 rated for superior moisture and dirt ingress protection. .
- •
- Meets NEMA type 6P standards.
- •
- S-7psi pressure relief valve eliminates over pressurization. Schraeder valve to fill the housing with Nitrogen or another clean stable gas. Power input of 24VAC or 12 VDC with 24VAC or 12VDC output to the camera. • •
- PED compliant • • IK10 impact rated.
- Adjustable Sunshield.

Model	Description	Rating	Operating temperature	Operating voltage	Applicable Models	Colour
UNI-OPBC2	Fixed Outdoor Environmental Pressurized Tubular Housing	IP67 IK10	-40 °C to +50 °C	12 VDC / 24 VAC	SNC-VB600, SNC-VB630, SNC-EB600B, SNC-EB630B, SNC-EB600, SNC-EB630, SSC Analog Box Cameras	Dupont SKY white PFW-510-S9

UNI-OPBC6

utdoor

Vandal

Pressurized tubular Vandal-Resistant Fixed Camera housing, with feed-thru wall/pole mount, heater & blower and sunshield; dynamic power allocation PoE input, 30 watt midspan included, supports .af PoE cameras



Features and Benefits

- Meets NEMA type 6P and IP67 rated for superior moisture and dirt ingress protection.
- Supports PoE with Dynamic Power Allocation (DPA): Supports PoE Plus IEEE802.3at which powers the heater, blower, and camera.
- DPA ensures maximum power to the camera in all conditions.
- IK10 impact rated.

Model	Description	Rating	Operating temperature	Operating voltage	Applicable Models	Colour
UNI-OPBC6	Pressurized Tubular Housing with dynamic power allocation PoE input	IP67 IK10	-40 °C to +50 °C	PoE	SNC-VB600, SNC-VB630, SNC-EB600B, SNC-EB630B, SNC-EB600, SNC-EB630	Dupont SKY white PFW-510-S9

UNI-ID7C3

Clear dome recessed ceiling housing for PTZ Camera

Indoor

UNI-ID7T3



Tinted dome recessed ceiling housing for PTZ Camera

UNI-IFF7C3

Indoor recessed ceiling housing, clear lower dome, white trim ring for fixed box cameras



UNI-IFF7T3

Similar to UNI-IFF7C3 except with a tinted lower dome





- 7" polycarbonate dome for easy installation and servicing from below the ceiling
- Housing extends only 3.5" below ceiling
- · For the SNC-EP/ER series cameras and WR series cameras
- · Includes a decorative trim ring with quick-release pressure springs
- Optically clear .118" (3mm) thick aspheric polycarbonate dome

Model	Description	Rating	Operating temperature	Operating voltage	Applicable Models	Colour
UNHD7C3	Clear dome in ceiling bracket	N/A	N/A	NA	SNC-WR630/WR600 SNC-EP/ER Series	Clear
UNHD7T3	Tinted dome in ceiling bracket	N/A	N/A	N/A	SNC-WR630/WR600 SNC-EP/ER Series	Tinted



Features and Benefits

- Maximum camera/lens angle of 8 inches.
- 7-inch dome for easy installation and servicing from below ceiling.
- The clear (UNI-IFF7C3) and tinted (UNI-IFF7T3) housings extend only 3.5 inches below ceiling. •
- The camera can be mounted on either side of the fixed camera bracket.
- · Includes a decorative trim ring with quick-release pressure springs.
- UL rated for drop ceiling applications.

Model	Description	Rating	Operating temperature	Operating voltage	Applicable Models	Colour
UNHFF7C3	Recessed Ceiling housing with clear dome for box cameras	N/A	N/A	NA	EB630B, EB630, EB600, EB600B, SNC-VB600, SNC-VB630, SSC Analog Box Cameras	Clear
UNHFF7T3	Recessed Ceiling housing with tinted dome for box cameras	N/A	N/A	N/A	EB630B, EB630, EB600, EB600B, SNC-VB600B, SNC-VB600, SNC-VB630, SSC Analog Box Cameras	Tinted

UNI-OFL7C2

Outdoor Vandal resistant recessed dome housing for PTZ Camera with clear dome, 24vac input for camera and H&B



UNI-OFL7T2

Similar to UNI-OFL7C2 except with a tinted lower dome





Features and Benefits

- Vandal resistant, heavy duty construction, rated to IK10 standards.
 Designed to be water and dust tight to IP66 standards.
- Plenum rated for fire resistant ceiling applications.
- Easy camera installation and servicing from below the ceiling or overhang.
- · Includes a decorative trim ring with safety lanyard and captive security fasteners.
- RoHS, WEEE, UL, CE compliant.

Model	Description	Rating	Operating temperature	Operating voltage	Applicable Models	Colour
UNI-OFL7C2 UNI-OFL7T2	Outdoor Vandal Resistant Recessed Dome camera housing	IP66 IK10	-29 °C to +50 °C	24 VAC	SNC-WR630/WR600C SNC-ER/EP Series	Dupont SKY white PFW-510-S9

	 Aluminium w 	all mount bracket			
	Model	Description	Applicable/compatible housing/models	Optional Accessories	Colour
	UNI-WMB1	Gooseneck wall mount	All VA Series Dome Housing SNC-RH164 SNC-ER585H SNC-WR630/WR600 SNC-WR632C/WR602C SSC-SD26/36P	UNI-CMA1 UNI-PMA1 UNI-WMB1 UNI-PBU1	Dupont SKY white PFW-510-S9
	Gooseneck	pracket for wall mounting			
P	Model	Description	Applicable/compatible housing/models	Optional Accessories	Colour
	UNI-WMB3	Gooseneck wall mount bracket	SNC-ER585H, SNC-WR630/WR600, SNC-WR632C/WR602C, SSC-SD26/36P, VA Series Dome Housing	UNI-PMA1 UNI-CMA1 UNI-PBU1 UNI-WMBB1	Dupont SKY white PFW-510-S9
	Features and	Benefits			
	 Durable pow 1½" pipe three 	der coat finish ad for quick and easy mountin	g		
1.1.1.1	Model	Description	Applicable/compatible housing/	models	Colour
	UNI-RMB1	Parapet Mount	All VA Series Dome Housing		Dupont SKY white PFW-510-S9
	Features and	Benefits			
2	 All aluminium 1" pipe threat Gooseneck I 	n construction d for pendant mounting pracket for wall mounting	/linidome Comeras		
	Model	Description	Applicable/compatible housing/models	Optional Accessories	Colour
	UNI-MDB3	Wall Mount or Pendant Mount for Minidome	SNC-VM632RC/VM602RC SNC-EM632RC/EM602RC	UNI-PMA1 UNI-CMA1 UNI-PBU1 UNI-WMBB1	Dupont SKY white PFW-510-S9
		Features and . Gooseneck . Outdoor or In Model UNI-WMB3 . All aluminium . Durable pow . All aluminium . Durable pow . So ib load rat . Model UNI-RMB1 . Wall mount of . All aluminium . Vall mount of . All aluminium . Indoor or out . Model . Mail aluminium . Indoor or out . Indoor or out . Indoor or out	Fectures and Benefits • Gooseneck bracket for wall mounting • Outdoor or Indoor use Model Description UNI-WMB3 Gooseneck wall mount bracket WINI-WMB3 Gooseneck wall mount bracket Model Description UNI-WMB3 Gooseneck wall mount bracket Model Description • All aluminium construction • Durable powder coat finish • 1½° pipe thread for quick and easy mountin • 50 lb load rating Model Description UNI-RMB1 Parapet Mount Well mount or pendant mount for outdoor N • All aluminium construction • Wall mount or pendant mount for outdoor N • All aluminium construction • UNI-RMB1 Parapet Mount • Cosseneck bracket for wall mounting • Cosseneck bracket for wall mounting • All aluminium construction • 1' pipe thread for pendant mount for outdoor N • All aluminium construction • 1' pipe thread for pendant mount for outdoor N • Model Description • Indoor or outdoor use Model Model Description • Model Description • Indoor or outdoor use <td>UNI-WMB1 Gooseneck wall mount SNC-R183B H SNC-WR830 WR800 SNC-WR830 WR800 SNC-WR800 WR80 SNC-WR800 WR800 SNC-WR800 WR</td> <td>UNI-WMB1 Gooseneck wall mount SNC-RH164 SNC-WR32D/WR32D SNC-WR32DC UNI-KMA1 UNI-WMB1 UNI-WMB1 IMI-WMB1 Gooseneck wall mount SNC-RH364 SNC-WR32D/WR32D SNC-WR32DC UNI-WMB1 UNI-WMB1 Imit Composition Gooseneck bracket for wall mounting SNC-RH364 SNC-WR32D/WR32D Optional Accessories Imit Composition Gooseneck wall mount Durit door or indoor use SNC-RH364 SNC-WR32D/WR32D UNI-WR461 UNI-WR51 UNI-WR51 Imit Composition Gooseneck wall mount Dracket SNC-RH364 SNC-WR32D/WR32D UNI-WR461 UNI-WR51 UNI-WR51 Imit Composition Imit Composition SNC-RH364 SNC-WR32D/WR32D UNI-WR461 UNI-WR51 UNI-WR51 UNI-WR51 Imit Composition Imit Composition SNC-RH364 SNC-WR32D/WR32D UNI-WR461 UNI-WR51 UNI-WR51 Imit Composition Imit Composition SNC-RH364 SNC-WR32D/WR32D UNI-WR461 UNI-WR51 UNI-WR51 Imit Composition Imit Composition SNC-RH364 SNC-WR32D/WR32D UNI-WR461 UNI-WR51 Imit Composition Imit Composition Imit Composition UNI-WR461 UNI-WR51 Imit Composition Imit Composition Imit Composition Imit Composition Imit Composition Imit Composition Imit Composi</td>	UNI-WMB1 Gooseneck wall mount SNC-R183B H SNC-WR830 WR800 SNC-WR830 WR800 SNC-WR800 WR80 SNC-WR800 WR800 SNC-WR800 WR	UNI-WMB1 Gooseneck wall mount SNC-RH164 SNC-WR32D/WR32D SNC-WR32DC UNI-KMA1 UNI-WMB1 UNI-WMB1 IMI-WMB1 Gooseneck wall mount SNC-RH364 SNC-WR32D/WR32D SNC-WR32DC UNI-WMB1 UNI-WMB1 Imit Composition Gooseneck bracket for wall mounting SNC-RH364 SNC-WR32D/WR32D Optional Accessories Imit Composition Gooseneck wall mount Durit door or indoor use SNC-RH364 SNC-WR32D/WR32D UNI-WR461 UNI-WR51 UNI-WR51 Imit Composition Gooseneck wall mount Dracket SNC-RH364 SNC-WR32D/WR32D UNI-WR461 UNI-WR51 UNI-WR51 Imit Composition Imit Composition SNC-RH364 SNC-WR32D/WR32D UNI-WR461 UNI-WR51 UNI-WR51 UNI-WR51 Imit Composition Imit Composition SNC-RH364 SNC-WR32D/WR32D UNI-WR461 UNI-WR51 UNI-WR51 Imit Composition Imit Composition SNC-RH364 SNC-WR32D/WR32D UNI-WR461 UNI-WR51 UNI-WR51 Imit Composition Imit Composition SNC-RH364 SNC-WR32D/WR32D UNI-WR461 UNI-WR51 Imit Composition Imit Composition Imit Composition UNI-WR461 UNI-WR51 Imit Composition Imit Composition Imit Composition Imit Composition Imit Composition Imit Composition Imit Composi

UNI-CMA1

Corner Mount Adaptor

UNI-PMA1

Pole Mount Adaptor



0.0

Features and Benefits

 An aluminium corner mount bracket with female inserts, which can accommodate the UNI-WMB1, UNI-WMB3, and UNI-MDB3

Features and Benefits

An aluminium pole mount adaptor

Model	Description	Applicable/compatible housing/models	Colour
UNI-CMA1	Corner Mount bracket, 22Kg max load rating	UNI-WMB1 UMI-WMB3	Dupont SKY white PFW-510-S9
UNI-PMA1	Pole mount adaptor bracket	UNI-MDB3	PEM-210-2A

VA Series Accessories

UNI-WMBB1

UNI-PBU1

Power Block Unit

Aluminium wall/pole mount back box

VA Series Accessories





Features and Benefits

• wall/pole mount back box with mounting straps

Model	Description	Applicable/compatible housing/models	Colour
UNI-WMBB1	Aluminium wall/pole mount back box	UNI-MMB1 UNI-MMB1 UNI-MMB3	Dupont SKY white PFW-510-S9

Features and Benefits

- Rugged cast aluminium NEMA 4 enclosure
- Meets IP 66 standards to prevent the induction of minute particles
- Designed for direct conduit connections
- Provides 4A of power at 24VAC
- Pole mounting clips included

Model	Description	Applicable/compatible housing/models	Output Voltage	Input Voltage	Colour
UNI-PBU1	IP66 rated power supply with bracket connection	UNI-WMB1 UNI-WMB3 UNI-MDB3	24VAC for cameras	110VAC / 230VAC (selectable)	Dupont SKY white PFW-510-S9

Features and Benefits

• Wall / Pole mount adaptor for Mini Dome and bullet camera

Model	Description	Applicable/compatible housing/models	Colour
UNI-BBB1	Wall/ Pole mount bracket	SNC-74832D SNC-EB602R SNC-EB632R	Dupont SKY white PFW-510-S9

UNI-BBB2

Aluminium back box with pole mount adaptor for out door bullet camera



Features and Benefits

• Wall / Pole mount adaptor for Mini Dome and bullet camera

Model	Description	Applicable/compatible housing/models	Colour
UNI-BBB2	Wall/ Pole mount bracket	SNC-VM632RC SNC-VM602RC SNC-EM632RC SNC-EM602RC	Dupont SKY white PFW-510-S9

UNI-WMB4

UNI-MDPHM Pendant Shroud bracket

Gooseneck wall mount bracket for VA series dome housing



Features and Benefits

• Wall / Pole mount adaptor for Mini Dome and bullet camera

Model	Description	Applicable/compatible housing/models	Colour				
UNI-WMB4 Aluminium wall/pole mount back box		UNI-MDPHM, UNI-MDPDH180, UNI-MDPX	Dupont SKY white PFW-510-S9				
Features and Benefits							
Pendant Shroud bracket							
Model Description Applicable/compatible housing/models							

UNI-MDPDH180

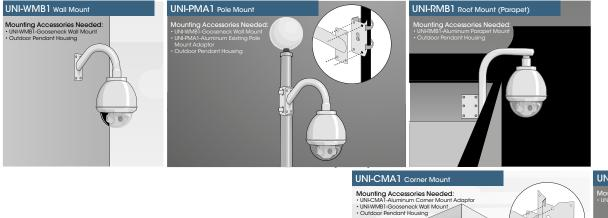
Pendant mount for outdoor mini domes

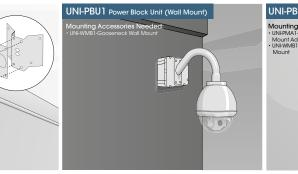
UNI-MDPX Pendant mount for indoor minidomes


Features and	beneins		
Pendant Shra	oud bracket		
Model	Description	Applicable/compatible housing/models	Colour
UNI-MDPHM	Pendant Shroud bracket	SNC-HM662	Dupont SKY white PFW-510-S9
Features and	Renefits		
	unt for outdoor mini domes		
Model	Description	Applicable/compatible housing/models	Colour
UNI-MDPDH180	Pendant mount for outdoor mini	EM602RC/EM632RC/VM602RC/VM602RC	TBC
	domes cameras		
Features and			
Features and • Wall / Pole m		nd bullet camera	
	Benefits	nd bullet camera Applicable/compatible housing/models	Colour

VA Serie









UNI-ORD7C2/T

7" Aluminium Dome Enclosure with clear cover



UNI-ORD7T2/T

7" Aluminium Dome Enclosure with tinted cover





Features and Benefits

- Outdoor PTZ camera housing (Vandal resistant)
- 7" Aluminium Dome housing
- Built in fan and heater

Features and Benefits

- Outdoor PTZ camera housing (Vandal resistant)
- 7" Aluminium Dome housing
- Built in fan and heater

Model	Description	Rating	Operating temperature	Operating voltage	Applicable Models	Colour
UNI-ORD7C2/T UNI-ORD7T2/T	Outdoor Dome Camera Housing	IP66 IK10	-20 to +50°C	24VAC	SNC-WR630/600 SNC-EP/ER Series	Pantone 2U

7" Aluminium Dome Enclosure with tinted cover



UNI-ORD7T3/T

7" Aluminium Dome Enclosure with tinted cover



TA Series Housing

UNI-ORF8C1/T

Outdoor Box Camera Housing





Features and Benefits

- Outdoor PTZ camera housing (Vandal resistant)
- 7" Aluminium Dome housing
- Built in fan and heater

Model	Description	Rating	Operating temperature	Operating voltage	Applicable Models	Colour
UNI-ORD7C3/T UNI-ORD7T3/T	Outdoor Dome Camera Housing	IP68 IK10	-20 to +50°C	24VAC	SNC-ER580 SNC-WR 630 / 600	Pantone 2U

Features and Benefits

- Vandal resistant aluminium housing
- Built in fan and heater
- · High strength steel wall mount bracket included

Model	Description	Rating	Operating temperature	Operating voltage	Applicable Models	Colour
UNI-ORF8C1/T	Fixed housing, c/w sunshield, heater, wall bracket	IP66 IK10	-20 to +50°C	DC12V	SNC-VB600 SNC-VB630 SNC-EB600B SNC-EB630B SNC-EB6300 SNC-EB630 SSC Analog Box Cameras	Pantone 2U

UNI-ORF8C2/T

Outdoor Box Camera Housing





Features and Benefits

- Vandal resistant housing
- Built-in fan and heater

Model	Description	Rating	Operating temperature	Operating voltage	Applicable Models	Colour
UNI-ORF8C2/T	Box Outdoor with Sun shieldFan/ Heater Wall Mount Bracket	IP66 , IK10	`-20 to +50'C	AC 24V	SNC-VB600, SNC-VB630, SNC-EB600, SNC-EB630, SNC-EB600B, SNC-EB630B SSC Analog Box Cameras	Pantone 2U

UNI-WMB2/T Wall Mount Bracket		Features and Benefits • Aluminium Wall Mount Bracket Model Description Applicable/compatible housing/models	Colour				
		UNI-WMB2/T Wall Mount Bracket UNI-ORD72/T UNI-ORD7C2/T UNI-ORD7C2/T UNI-ORD7C2/T UNI-ORD7C2/T UNI-ORD7C2/T UNI-ORD7C2/T	Pantone 2U				
UNI-PBU2G/T Power block unit with Gooseneck for UNI-OND9C2/T, UNI-ORD7C2/T, UNI-ORD7T2/T		Features and Benefits • Gooseneck for TA Series dome housing included • 220/115V input, AC24V (3A) output for camera					
		Model Description Applicable/compatible housing/models Output Voltage Input Voltage UNI-ORD7C2/T UNI-ORD7C2/T UNI-ORD7C2/T UNI-ORD7C2/T 115VAC / 220VAC UNI-PBU2G/T Power Block Unit with Gooseneck UNI-ORD7C2/T AC24V(3A) 115VAC / 220VAC UNI-PMA2D/T UNI-PMA2D/T UNI-ORD7C2/T UNI-ORD7C2/T UNI-ORD7C2/T	Colour Pantone 2				
UNI-WMB2P/T Wall Mount Bracket		Features and Benefits Aluminium wall Mount Bracket					
		Model Description Applicable/compatible housing/models UNI-WMB2P/T Wall Mount Bracket SNC-ER585H, SNC-WR632C, SNC-WR602C, SSC-SD26/36P	Colour White				
UNI-PMB30/T		Features and Benefits					
Pendant Mount Bracket(30cm)	Aluminium material pendant mount bracket (30cm)						
		Model Description Applicable/compatible housing/models UNI-PMB30/T 30cm Pendant Bracket UNI-OND712/T UNI-OND7C2/T UNI-OND9C2/T	Colour Pantone 2				
UNI-PMA2D/T	_	Features and Benefits					
Pole Mount Adapter for UNI-WMB2/T and UNI-PBU2G/T	4	Steel material Pole Mount Adapter					
	9	Model Description Applicable/compatible housing/models	Colour				
		UNI-PMA2D/T Pole Mount Adapter, included UNI-PBU2G/T UNI-PBU2G/T with steel rings UNI-WB2P/T UNI-WMB2P/T UNI-WMB2R/T	Pantone 2				
JNI-CMA2/T							
Wall mount corner adaptor		Features and Benefits Steel material exterior angle 90 Degree Corner adaptor.					

Model	Description	Applicable/compatible housing/models	Colour
UNI-CMA2/T	Wall Mount Corner adaptor	UNI-WMB2/T UNI-P8U2G/T UNI-WMB2P/T UNI-WMB2R/T	Pantone 2U

UNI-UMB1 Indoor Wall Mount Bracket for minidome & Indoor PTZ cameras		Features and Mini dome and Indoor PTZ co	nd Indoor PTZ camera bracke	t kit that bolts the cameras directly to the wall and	
		Model	Description	Applicable/compatible housing/models	Colour
		UNI-UMB1	Wall Mounted Bracket	SNC-VM600/VM600B/VM 630 SNC-VM601/VM601B/VM631 SNC-EM600, SNC-EM601, SNC-EM630, SNC-EM631 SNC-EP/ER Series	Pantone 2U
UNI-MDPBKBOX1/T					
	(a)	Features and	Benefits		
	~ CO7	Model	Description	Applicable/compatible housing/models	Colour
	0 0 0	UNI-MDPBKBOX1/T	Power box with SONY unique plate cover for UNI-MDPEM600 and UNI-MDPPOLE1/T	UNI-MDPEM600 with UNI-MDPPOLE1/T	White
UNI-MDPBKPLT1/T		Features and	Benefits		
Ceiling Mount Bracket					
		Model	Description	Applicable/compatible housing/models	Colour
		UNI-MDPBKPLT1/T	Ceiling mount bracket for UNI-MDPPOLE1/T	UNHMDPEM600 with UNHMDPPOLE1/T	White
UNI-MDPPOLE1/T		Features and	Benefits		
Aluminium material pipe for UNI-MDPBKOX1/T and UNI-MDPEM600		Aluminium m	aterial pipe for UNI-MDPBKOX	1/T and UNI-MDPEM600	
		Model	Description	Applicable/compatible housing/models	Colour
		UNI-MDPPOLE1/T	30 cm 1" male-male aluminum pipe with two O rings on two end of pipe.	UNI-MDPEM600 with UNI-MDP8KBOX1 /T	White
UNI-WMB2R/T Wall mount bracket	Part	Features and	Benefits		
		Model	Description	Applicable/compatible housing/models	Colour
		UNI-WMB2R/T	Wall mount bracket	UNI-MDPEM600	White
UNI-MDPEM600		Features and	Benefits		
Aluminium Pendant Mount	•	Aluminium Pe			
		Model	Description	Applicable/compatible housing/models	Colour

Model	Description	Applicable/compatible housing/models	Colour
UNI-MDPEM600	pendant mount adaptor for the SNC-EM600/601/630/631, VM600/601/630/631 with4@4x8 double washer screws	SNC-EM600,601,630,631,VM600,601,630,631	White

UNI-XBS1/T

X Series silver color mini bracket



Features and Benefits

• Silver and black color mini bracket for SNC-CH210/S, SNC-CH110/S, SNC-CH210/B, SNC-CH110/B

Model	Description	Applicable/compatible housing/models	Colour
UNI-XBS1/T	silver color mini bracket	SNC-CH110/S	Silver
UNI-XBB1/T	black color mini bracket	SNC-CH110/B	Black

UNI-XBB1/T

X Series black color mini bracket



FPI-100

Single Port PoE injector(Midspan)



Features and Benefits

- PoE backward Compatible
- Safe: Low Power Devices Receive Only the Power They Need
- Safe and Reliable Power to WLAN Access Points
- Automatic Detection and Protection of Non-standard Ethernet Terminals
- Supports 10/100/1000Base-T applications

Technical Specifications

Standards	IEEE 802.3 10BaseT IEEE 802.3u 100BaseTX
Features	Number of Ports: 1 Ethernet Input (data only) Port 1 Ethernet Output (data + power) Port
Led Indicators	PoE: PoE load
Power Input	100-240 VAC, 50-60Hz
Pin Assignment and Polarity	4/5(+),7/8(-)
Power Output	52V/DC at Full 15.4 W Output Supported
Dimensions	87.9 mm x 51.3 mm x 166 mm
Weight	350 g
Operating Temperature	0 to 40°C
Storage Temperature	-20 to 85°C
Humidity	10 to 90% RH (non-condensing)

* Except SNC-WR630/632/600/602

FPI-9501

Single Port 60W hPoE injector only for SNC-WR630/SNC-WR632/SNC-WR600/SNC-WR602



Features and Benefits

Single Port 60W hPoE injector only for SNC-WR630/SNC-WR632/SNC-WR600/SNC-WR602

Technical Specifications	
Standards	IEEE 802.11n IEEE 802.3at
Features	Number of Ports: 1 Ethernet Input (data only) Port 1 Ethernet Output (data + power) port
Power Input	110V AC - 240V AC
Power Output	54V AC - 57V AC
Weight	400g
Dimension	89.9mm x 43mm x 166mm
Operating Temperature	-10 °C to 45 °C
Storage Temperature	-20 °C to 70 °C
Humidity	Max 90%

TA Series Camera & Housing, Compatibility Table



Audio Accessories

SCA-M30

The SCA-M30 is an in-ceiling/desktop microphone, designed to work with Security Network Cameras and encoders for indoor use.



- · Compatible with Sony Network Camera/Encoder
- · Clearly picks up sound
- Strong structure against external vibration
- Easy installation
- Input sensitivity can be selected

Capsule type

Directivity

Frequency response

Sensitivity (at 1 kHz)

Signal-to-noise ratio

Power supply Current consumption

Output connector

Connector cable length

Dimensions

Mass

Supplied accessories



Electret condenser

Uni-directional

300 Hz to 10kHz

-40dB*1 ±3.5dB

60dB and more (IEC179 A weighted, 1KHz, 1Pa) Plug in Power DC 1.5 V - 9 V

> 0.5mA and less φ3.5mm mini-plug (3poles)

Tip-Ring short connected

Approx.300 cm

φ126 X 55 mm Approx. 146g (Not included cable) Approx. 225g with Bracket (Not included cable)

Bracket(1), +BV 4 x 20(2), +K 2.6 x 20(3), Operating instruction(1), Warranty booklet(1)

SCA-S30

The SCA-S30 is a highly durable speaker for outdoor environments. It is designed to work with Network cameras and encoders, It can generate loud sound by it's high efficiency digital amplifier.



Features and Benefits

- Built-in high efficiency digital amplifier
 Seamless integration with Sony Network Camera/Encoder
- Reliable and durable in outdoor environments (IP66) ٠
- Easy Installation (wall/pole fixing)

Frequency response	100 Hz to 15,000Hz (at 5W output power)
Reference input level (at 1 kHz)	-10dBu (0dBu = 0.775Vrms)
Output	30W and more (AC24V, 1kHz -10dBu input)
Maximum Output	35W and more (AC24V, 1kHz input)
Input impedance	20kohm +/-20% (at 1kHz)
Distortion	Less than 1% (AC24V, 30W output at 1kHz)
Signal to Noise ratio	80dB and more (IEC179A weighted, 30W,1kHz)
Power supply	AC24 V +/- 10% 50Hz/60Hz
Power consumption	8W (AC24V, 1/8 output power)
Dimensions	φ150 x 245mm (included mount frame)
Mass	Approx. 2.4kg (included mount frame)
Operating temperature	0°C to 50°C
Storage temperature	-20°C to +60°C
Supplied accessories	Wire rope (1), +M4 x 16(1), Operating instruction(1), Warranty booklet(1)

SNC-CH140, SNC-CH240, SNC-DH140, SNC-DH140T, SNC-DH240, SNC-DH240T SNC-EP/ER Series, SNC-ZP/ZR Series, SNC-CH180, SNC-CH280, SNC-DH180, SNC-DH280 SNC-RH Series SNT-EX101, SNC-EX101E, SNC-EX104, SNC-EX154 SNC-VB/VM series

Tinted Bubble



YT-LD600s	SNC-VM630/SNC-VM600/SNC-VM600B SNC-EM630/SNC-EM600
UNI-LD601s	SNC-VM631/SNC-VW601/SNC-VM601B SNC-EM631/SNC-EM601
UNI-LD280	SNC-VM632RC/SNC-VM602RC/SNC-EM632RC/SNC-EM602RC
UNI-LDR632s	SNC-WR632C/SNC-WR602C
UNI-LDR632R	SNC-ER585/SNC-ER585H

SNC-DH240T, SNC-EP/ER Series, SNC-CH180, SNC-CH280, SNC-DH180, SNC-DH280 SNT-EX101, SNC-EX101e, SNC-EX104, SNC-EX154

SNC-VB/VM Series



Wireless Accessories (SO Series)

			•	•		
			Applicable/compatible housing models		Operating Temperature	
· *** •	SNC-WP602	Weather Protector	SNC-VM632R, SNC-VM602R, SNC-EM602R, SNC-EM632R	N/A	N/A	N/A

(1*): SNC-CH180 and SNC-CH280 cannot be used with SNCA-AN1.

In-Ceiling Mount Accessories (SO Series)

Picture	Model	Description	Applicable Camera models	Optional accessories	Dimensions	Colour
	YT - ICB124	In Ceiling Bracket	SNC-EP/ER series	VT - LD124C Clear Dome Cover VT - LD124S Tinted Dome Cover	L226 x H152 x W270 mm	White (Clear or Tinted by Cover)
06	YT - ICB140	In Ceiling bracket	SNC-DH140T, SNC-DH120T, SSC-N20, SSC-N21, SSC-N24, SNC-FM531, SNC-FM561, SNC-CM565R	N/A	L175.5 x H99 x W198 mm	White
06	YT - ICB45	In Ceiling bracket	SNC-VM632R/SNC-VM602R, SNC-EM632R/SNC-EM602R	N/A	L227 x H100 x W270 mm	White
06	YT - IC8600	In Ceiling bracket	SNC-DH120/DH120T, SNC-DH140/DH140T, SNC-DH160, SNC-DH180, SNC-VM600/VM600B/VM630, SNC-VM601/W601B/VM631, SNC-EM600/SNC-EM630, SNC-EM601, SSC-FM530/FM531, SSC-FM560/FM561, SSC-N21, SSC-N24, SSC-CM564R/CM565R	N/A	L185.5 x H99 x W208 mm	White
00	YT - ICB630	In Ceiling bracket	SNC-WR630C/WR600C	N/A	L225.7 x H154.8 x W270 mm	White

Camera, Housing and Bracket table

															VA	Series	Hous	sing c	and A	ccess	ories																TA	Series	s Housing ar	nd Acces	sories						SO Sei	ries Acc	essories
							Outo	door	Housi	ng						Ind	oor H	ousin	g		0	utdoo	r Hous	sing	Indo Hous	oor ing		Oth	er Acce	essorie	es		Indoor Housing		Outo	door Hou	sing					Ot	her Ac	ccess	ories				
						Dc	me H	ousin	g			Rec Ho	cessec	d D			g	Rece	ssed I	Housir	g		Box H				Pendant Mount Mini Dome Bracket		Wall Pole-ma Adapt	ount	n N	oose- eck Vall ount	Pendant Mount Mini Dome		me H	lousing	Bi Hou	ox sing	Wall mount bracket	Silver Color Mini Bracket	Black Color Mini Bracket	PoE/ Mids	hPoE ipan	Wall,	/Pole-mo bracket		In-C	eiling B	racket
			UNI-ONL7C2	UNI-ONL7T2	UNI-ONL712W	UNI-OPL7C2	UNI-OPL7T2	UNI-ORL7C2	UNI-ORL7C2W	UNI-ORL7T2W	UNI-OSL712 UNI-OSL7C2	UNI-OFL7C2	UNI-OFL7T2	UNI-INL7C2	UNI-INL7T2	UNI-IRL7C2	UNI-IRL7T2	UNI-ID7C3	UNI-ID7T3	UNI-IFF7C3	SNC-UNIHB/1	UNI-ORBC2	UNI-OPBC2	UNI-OPBC6	SNC-UNI	SNC-IRBC3	UNI-MDB3	UNI-BBB1	UNI-MDPH180 UNI-BBB2	UNI-WMB4 UNI-WMB4+	UNI-WMB1 (2")	UNI-WMB3 (27)	UNI-MDPEM600	UNI-ORD7C2/T UNI-OND9C2/T	UNI-ORD7T2/T	UNI-ORD7C3/T	UNI-ORF8C1/T	UNI-ORF8C2/T	UNI-WMB2P/T UNI-UMB1	UNI-XBS1/T	UNI-XBB1 /T	FPI-9501	FPI-100	UNI-WMB2R/T	UNI MDPPOLE1/T + UNI-MDPBKPLT1/T	UNI-MDPPOLE1/T + UNI-MDPBKBOX1/T	YI-ICB124 YT-ICB45	VT-ICB140	YT-ICB600
		SNC-EP521	•	•	• •	•	•	• •	• •	•	• •	• •	•	•	•	•	•	•	•															•	•				•				•				•	•	
	-	SNC-EP520	•	•	• •	•	•	• •	• •	•	• •	• •	•	•	•	•	•	•	•															•	•				•				•				•	•	
	2	SNC-EP550	•	•	• •	•	•	• •	• •	•	• •	•	•	•	•	•	•	•	•															•	•				•				•				•	•	
		SNC-EP580	•	•	• •	•	•	• •	• •	•	• •	• •	•	•	•	•	•	•	•															•	•	• •	•		•				•				•	•	
	S	NC-WR630C/ SNC-WR600C	•	•	• •	•	•	•	• •	•	• •	•	•					•	•															•	•	•	•		•			•							
	5	NC-WR632C/ SNC-WR602C																													•	•							•			•							
g	دَ	SNC-ER521	•	•	• •	•	•	•	• •	•	• •	• •	•	•	•	•	•	•	•															•	•				•				•				•		
Came		SNC-ER520	•	•	• •	•	•	•	• •	•	• •	•	•	•	•	•	•	•	•															•	•				•				•				•	•	
ĕ '	¥ L	SNC-ER550	•	•	• •	•	•	• •	• •	•	• •	• •	•	•	•	•	•	•	•															•	•				•				•				•	•	
		SNC-ER580	•	•	• •	•	•	•	• •	•	• •	• •	•	•	•	•	•	•	•															•	•				•				•				•	•	
		SNC-ER585H																													•	•																	
	S	NC-CH110/B																				•	•	•		•															•		•						
	5	SNC-CH110/S																				•	•	•		•														•			•						
		SNC-VB600/ SNC-VB630 SNC-EB600/ SNC-EB630																		•	• •	•	•	•	•	•											•	•					•						
	s	NC-DH110/B																																									•						
	S	NC-DH110/W																																									•						
		SNC-DH140																										•											•				•					•	•
		NC-DH110T/W																																									•			\square			
		NC-DH110T/W																		_	_					_																	•		_	\vdash			
_		NC-DH110T/B SNC-VM600/						_	_			_					_	_			_	_				_									_		_						•					_	
IP Camera		SNC-VM600/ SNC-EM600/ SNC-EM630																															•						•				•	•	•	•			•
		SNC-VM601/ SNC-VM631 SNC-EM601/ SNC-EM631																															•						•				•	•	•	•			•
	SI St	NC-VM602RC/ NC-VM632RC NC-EM602RC/ NC-EM632RC																									•		•	•																			
		SNC-HM662																												•																			

Camera, Housing and Bracket table

																V.	A Seri	es Ho	using	and	Acces	ssories	s															TA Serie	es Housir	ig and Ac	cessorie	5		SO S	Series A	Acces	sories
								Out	door I	Hous	sing								In	door	Housi	ng			Oı	utdoo	r Hou	sing	In Ho	door using	Ot	ther Access	sories			Ou	utdooi	r Housing	3			Other	r Accesso	ories			
							Do	ome H	ousing	g					Rece Hou	essed Ising		ome I			Rec	cessed	d Hou	ısing			Box H	lousin	ıg		Pendan Mount Mini Dome Bracket	Wall/Pole mount Adapter	n v	oose- ieck Vall ount	Dor	ne Hoı	ısing	Box H	ousing	Wall mount bracket	Silver Color Mini Bracket	Black Color Mini Bracket	PoE/ hPoE Mid- span		ı-Ceiling	g Brac	:ket
			UNI-ONL7C2	UNI-ONL7T2	UNI-ONL7C2W	UNI-ONL7T2W	UNI-OPL7C2	UNI-OPL7T2	UNI-ORL7C2	UNI-ORL7T2	UNI-ORL7C2W	UNI-ORL7T2W	UNI-OSL7C2	UNI-OSL7T2	UNI-OFL7C2	UNI-OFL7T2	UNHINL7C2	UNHNL7T2	UNI-IRL7C2	UNHRL7T2	UNHD7C3	UNI-ID7T3	UNI-IFF7C3	UNI-IFF7T3	SNC-UNIHB/1	UNI-ORBC2	UNI-OPBC2	UNI-OPBC6	SNC-UNI	SNC-IRBC3	UNI-MDB3	UNI-BBB1	UNI-WMB1 @*>	UNI-WMB3 @*>	UNI-OND9C2/T	UNI-ORD7C2/T	UNI-ORD7T2/T	UNI-ORF8C1/T	UNI-ORF8C2/T	UNI-UMBT	UNI-XBS1 /T	UNI-XBB1/T	FPI-100	YT-ICB45	YTHCB124	YTHCB140	YTHCB600
piq	e	SSC-SD26P																															•	•													
Ran	Dome	SSC-SD36P																															•	•													
		SSC-G113																					•(1*)	•(1*	•(1*)	•(1*)	•(1*))	•(1*	·) •(I*)								•(1*)	•(1*)								
		SSC-G118																					•(1*)	•(1*	•(1*)	•(1*)	•(1*))	•(1*	·) •(I*)								● (1*)	•(1*)								
	Box	SSC-G213																					•(1*)	•(1*	•(1*)	•(1*)	•(1*))	•(1*	·) •(I*)								•(1*)	•(1*)								
eg	× [SSC-FB561																					•(1*)	•(1*	•(1*)	•(1*)	•(1*))	•(1*	·) •(I*)								•(1*)	•(1*)								
Analog Camera		SSC-CB561R																																													
bol		SSC-CB565R																																													
And		SSC-N21																																												•	•
		SSC-N24																																												•	•
	Dome	SSC-FM531																																												•	•
		SSC-FM561																																												•	•
	2 -	SSC-CM561R																																													
		SSC-CM565R																																												•	•

Housing and accessory table

											VA S	eries Ho	ousing										T/	A Series	Housin	ıg	
						c	Dutdoor	r Housin	ng					Indoor	Housing			Other Ac	cessories			Outo	loor Ho	using		Other Ac	cessories
									Dome I	Housing							Corner Mount Adapter	Pole Mount Adapter	Wall / Pole mount back box	Power Block Unit		Dor	ne Hou	sing		Corner Mount Adapter	Pole Mount Adapter
	Model Name	9	UNI-ONL7C2	UNI-ONL7C2W	UNI-ONL7T2	UNI-ONL7T2W	UNI-OPL7C2	UNI-OPL7T2	UNI-ORL7C2	UNI-ORL7C2W	UNI-ORL7T2	UNI-ORL7T2W	UNI-INL7C2	UNI-INL7T2	UNI-IRL7C2	UNHRL7T2	UNI-CMA1	UNI-PMA1	UNI-WMBB1	UNI-PBU 1	UNI-OND9C2/T	UNI-ORD7C2/T	UNI-ORD 7T2/T	UNI-ORD7C3/T	UNI-ORD 7T3/T	UNI-CMA2/T	UNI-PMA2D/T
	Gooseneck Wall	UNI-WMB1	•	•	•	•	•	•	•	•	•	•	•	•	•	•	•	•	•	•							
ries	mount bracket	UNI-WMB3	•	•	•	•	•	•	•	•	•	•	•	•	•	•	•	•	•	•							
VA Series	Parapet Mount	UNI-RMB1	•	•	•	•	•	•	•	•	•	•	•	•	•	•											
	Pendant Mount Bracket Minidome Bracket	UNI-MDB3															•	•	•	•							
ę	Gooseneck Wall mount bracket	UNI-WMB2/T																			•	•	•	•	•	•	•
TA Series	Pendant Mount Bracket	UNI-PMB30/T																			•	•	•	•	•		
	Power Block Unit with gooseneck	UNI-PBU2G/T																			•	•	•	•	•	•	•

(3*): SNC-CH180 and SNC-CH280 cannot be used with SNCA-AN1.

Distributed by

©2015 Sony Electronics Asia Pacific Pte. Ltd. All rights reserved. Reproduction in whole or in part without written permission is prohibited. Features and specifications are subject to change without notice. All non-metric weights and measurements are approximate. All images are simulated pictures unless otherwise indicated and may vary from actual. Sony. IPELA, DEPA, ExwavePRO, ExwaveHAD. Dynaview.Dynaview EX and Super HAD are registered trademarks of Sony Corporation. All other trademarks are the property of their respective owners. "Sony", "EVA. Deva", "Dynaview EX' and "DEPA" are trademarks of Sony Corporation.

pro.sony-asia.com/security